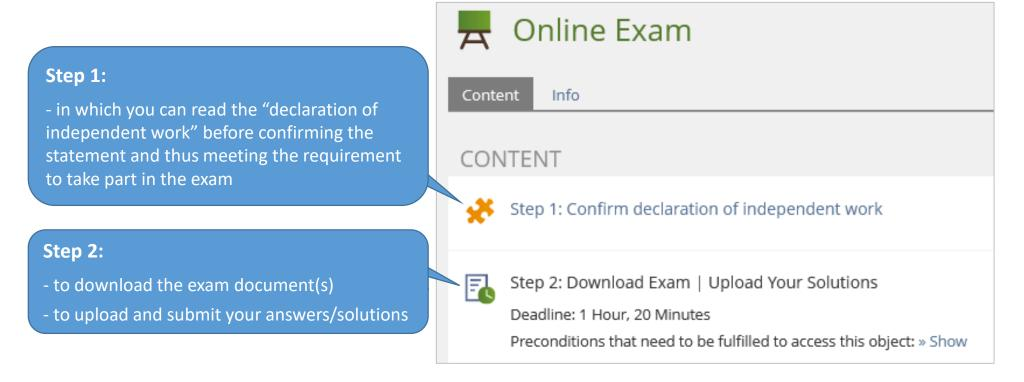


Online exams | Take home exam

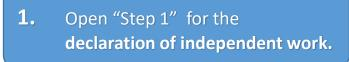
Guide for students at the University of Konstanz

The standard virtual exam room "take home exam" contains the following (unless your examiner changes the settings):



The virtual exam room is only available during the time frame you were told.

If you have technical problems during the exam, please contact your examiner directly.





Online Exam

Content

Info

CONTENT



Step 1: Confirm declaration of independent work

2. Click "start the test".



Step 2: Download Exam | Upload Your Solutions

Deadline: 1 Hour, 20 Minutes

Preconditions that need to be fulfilled to access this object: » Show



Step 1: Confirm declaration of independent work

Start the Test

1. Read the declaration of independent work. (Scroll down for the English translation).

2. Scroll down to the very bottom and tick the box to confirm the declaration of independent work.

You can only access the exam document(s) after you have confirmed the declaration of independent work.



Finish the Test

3. Scroll back to the top and click "finish the test".

Eigenständigkeitserklärung | Declaration of independent work

Question 1 of 1 Not answered

Teilnahmebedingungen und Eigenständigkeitserklärung (For the English translation, scroll down)

- 1. Hiermit nehme ich zur Kenntnis, dass diese Prüfung digital unterstützt stattfindet.
- 2. Ich bestätige, dass ich über die für die Prüfungsteilnahme erforderliche Ausstattung (stabile Netzwerkverbindung sowie Endgerät) verfüge.
- 3. Ich fühle mich gesundheitlich in der Lage, diese Klausur mitzuschreiben.

scroll down...

- 8. I consent to having the uploaded parts of my performance assessment checked electronically for plagiarism.
- 9. I am aware that the parts of the exam that I need to upload must be uploaded or submitted in another form on time. Otherwise, no credit will be given for these parts of the assessment.

If I do not confirm the items in this form I will not be permitted to participate in the exam. This will be considered as a withdrawal from the exam, just like "not appearing" for an on-campus exam, and the provisions stated in the corresponding examination regulations apply in this case. The examination regulations state that withdrawal is only possible for good reason (usually illness documented by a medical certificate), for which you have to immediately submit corresponding documentation. Otherwise the withdrawal is counted as a failed attempt.

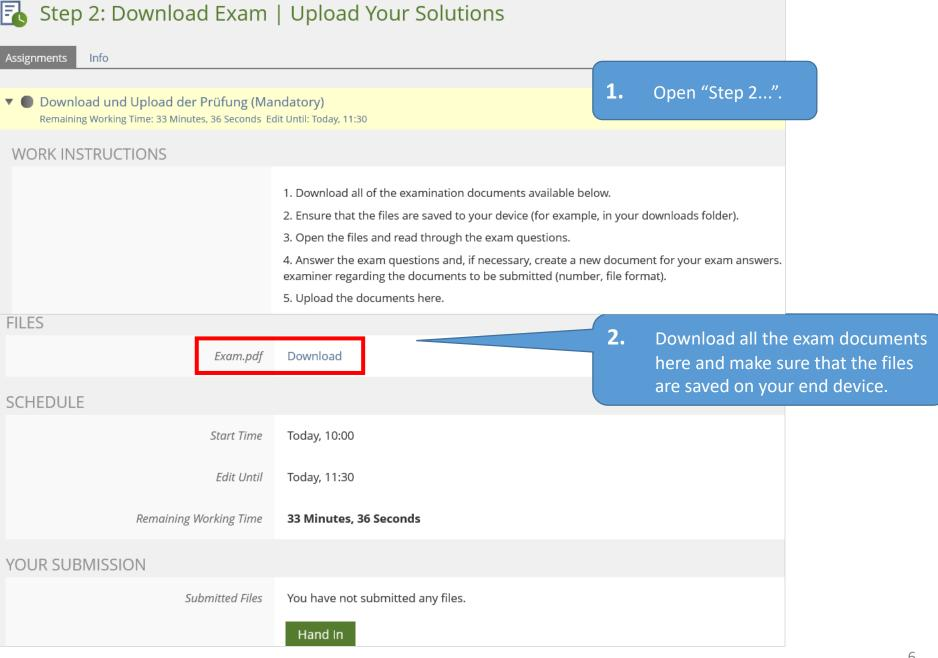
By consenting to these items I realize that the exam starts now and I can no longer click "back" or withdraw my consent.

Please finish this declaration by clicking "Yes, I understand and confirm the items mentioned above". Then click the green box "Finish the Test" on top of this page to start the exam.

Ja, ich habe verstanden und bestätige die oben genannten Punkte. / Yes, I understand and confirm the items mentioned above.



(If you forgot to confirm the declaration of independent work, you can do so now by clicking on "start new test pass").



1. Now you can start the exam.

2. If necessary, create a document in which you answer the exam questions.

Please note your examiner's requirements for the documents you need to turn in (number of files, file format).

If there are no requirements, we recommend saving the exam document as a **PDF file**. ("save as" → file type "pdf")

Turn in your work by the deadline!

Please note:

ILIAS does not update the remaining time automatically! You will need to reload the page in order to update this information.

Start Time Today, 10:00

Edit Until Today, 11:30

Remaining Working Time 33 Minutes, 36 Seconds

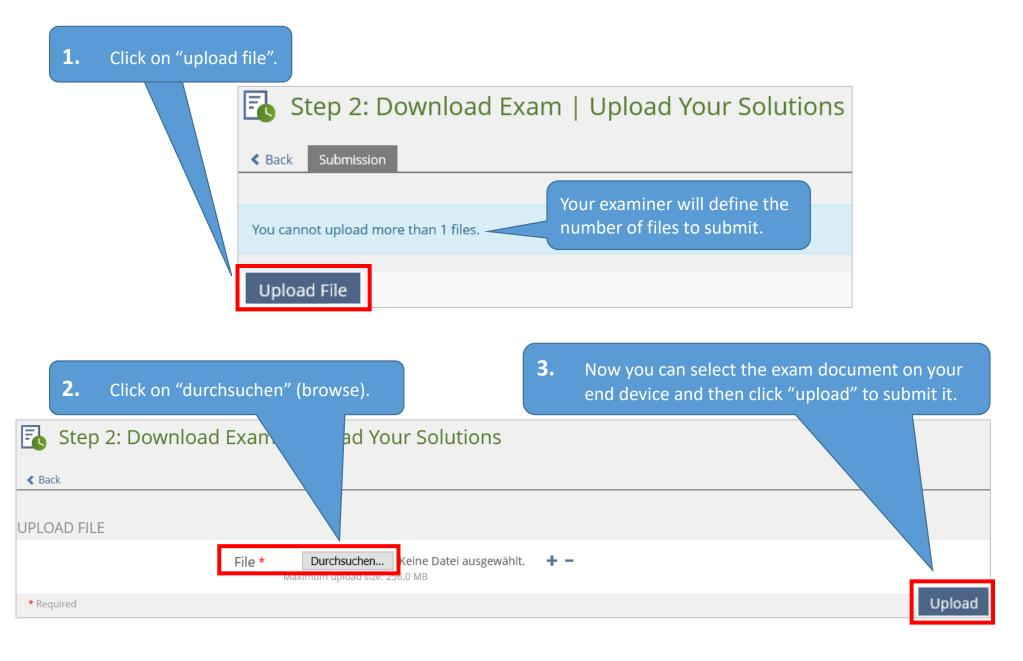
YOUR SUBMISSION

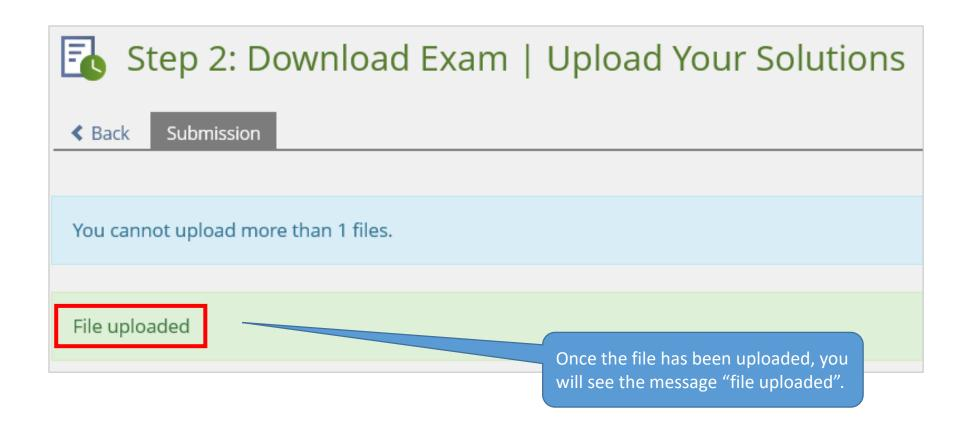
Submitted Files

You have not submitted any files.

Hand In

3. Click "hand in" to upload your work.





We wish you all the best for the exam(s)!

Your e-learning team